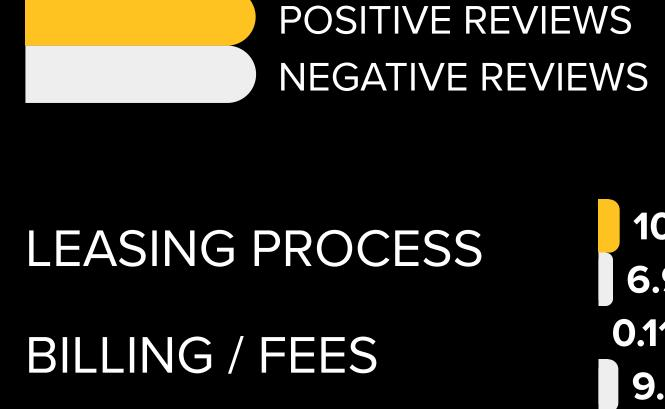
# 

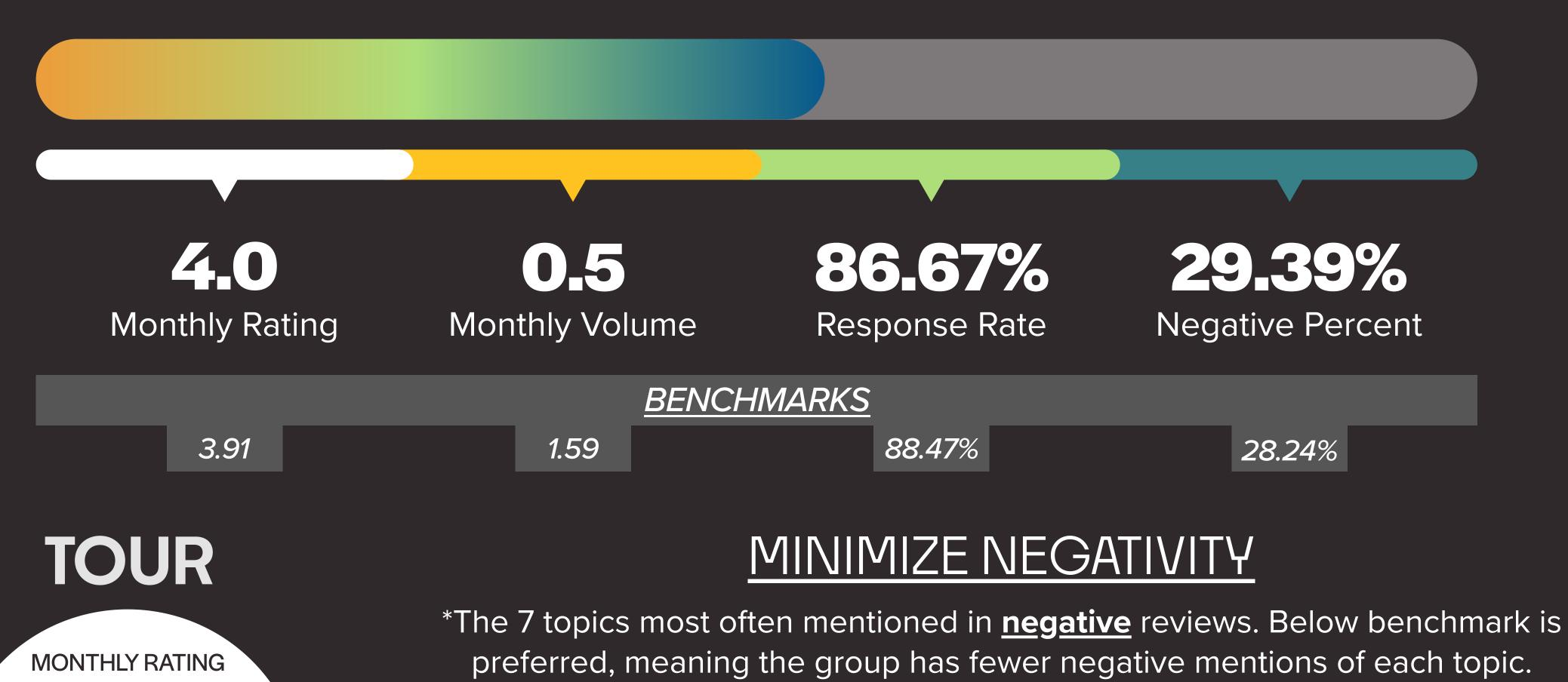
## TOPIC COMPARISON TABLE

Percentage of reviews impacted by each topic being mentioned.



#### 10.34% 6.97% 0.11% 9.39%

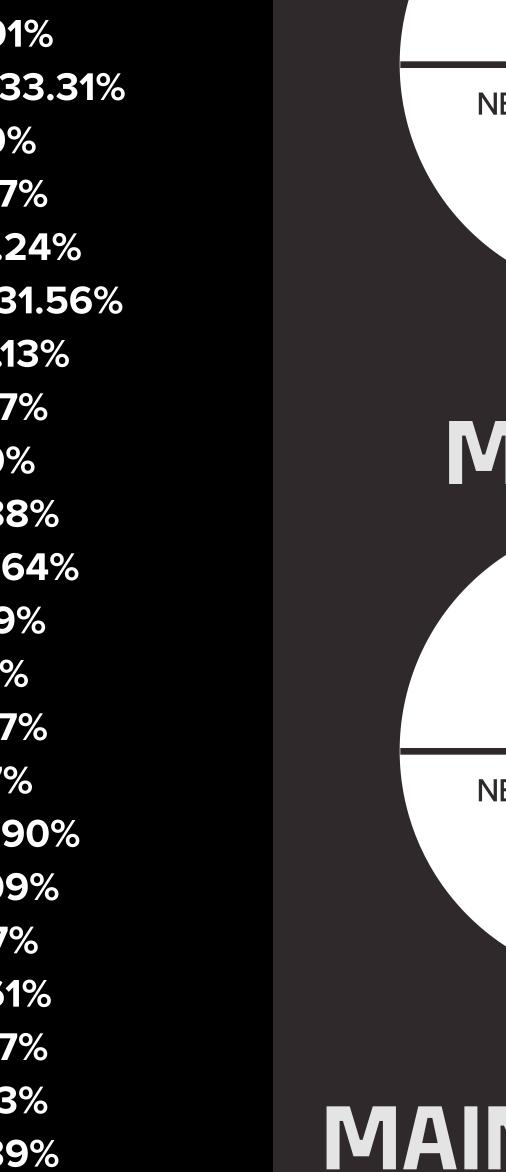
# HEALTH SCORE: 54.72%



-9.6% below benchmark MAINTENANCE +15.5% above benchmark MANAGEMENT COMMUNICATION -3.7% below benchmark -8.8% below benchmark STAFF SAFETY/SECURITY -7.1% below benchmark **BILLING/FEES** -16.4% below benchmark -0.4% below benchmark PARKING



|                   | 9.5              |
|-------------------|------------------|
| MANAGEMENT        | 9.9 <sup>°</sup> |
| MOVE OUT          | 0.79             |
| MAINTENANCE       | 7.87<br>12.2     |
| MAINTENANCE       | 3                |
| MOVE IN           | 12.1             |
|                   | 7.67             |
| NOISE             | 1.309            |
|                   | 8.8              |
| MAINTENANCE STAFF | 10.6             |
|                   | 2.59             |
| PESTS             | 0.15%            |
|                   | 7.47             |
| PARKING           | 1.479            |
|                   | 10.9             |
| FRIENDLINESS      | 9.09             |
|                   | 0.37             |
| CUSTOMER SERVICE  | 8.6              |
|                   | 7.87             |
| NEIGHBORS         | 4.33             |
|                   | 9.3              |
|                   |                  |





MAINTENANCE

## MAXIMIZE POSITIVITY

\*The 7 topics most often mentioned in **positive** reviews. Above benchmark is preferred, meaning the group has more positive mentions of each topic.

STAFF

-15.2% below benchmark

PRICING

HELPFULNESS

STAFF

COMMUNITY

TOUR

PROFESSIONALISM

PROPERTY MANAGER

AMBIANCE

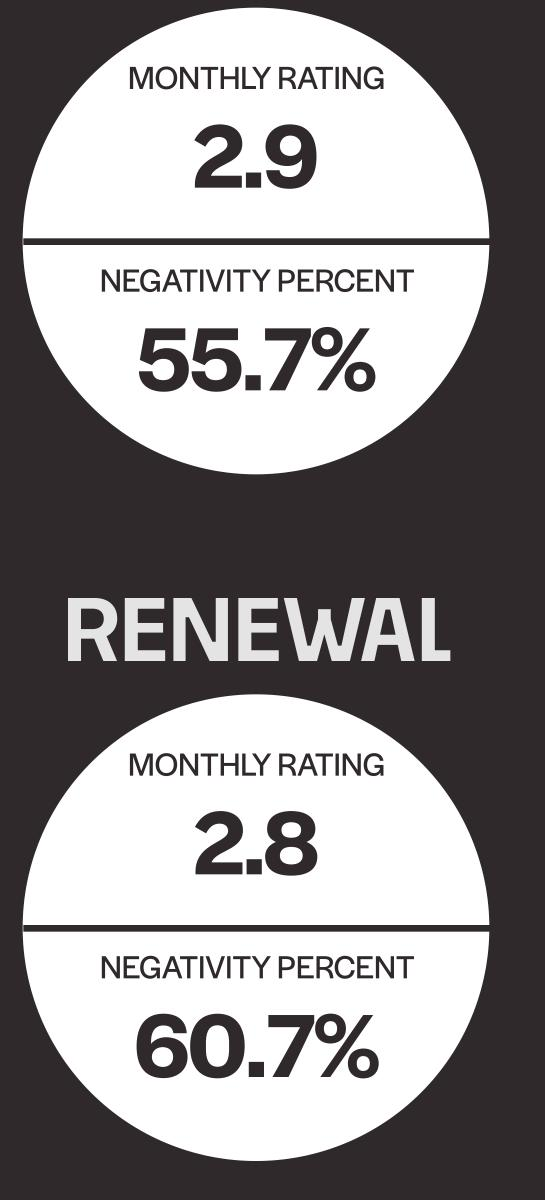
COMMUNICATION

AMENITIES

SAFETY / SECURITY

LOCATION

1.10% 8.95% 10.64% 1.11% **57.51%** 18.64% 11.19% 1.38% 6.40% 2.12% **4.76**% 2.73% 4.33% 4.48% 5.70% 0.67% 4.95% 21.70% 20.25% 8.82% 3.76% 14.40% 20.82%



LOCATION +47.3% above benchmark MAINTENANCE STAFF -23.2% below benchmark MAINTENANCE -10.8% below benchmark AMENITIES HELPFULNESS AESTHETICS

+52.3% above benchmark

-11.5% below benchmark

+22.6% above benchmark

### TOP 5 TOPICS ABOVE BENCHMARK

These are your standout topics. Of the 49 topics Widewail studied, your group outperforms industry benchmarks in these topics by a significant margin.

### UNIT CONDITION

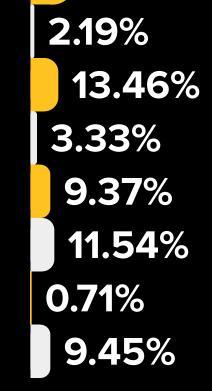
Mentioned in 5.5% of positive reviews +114.7% above the industry benchmark

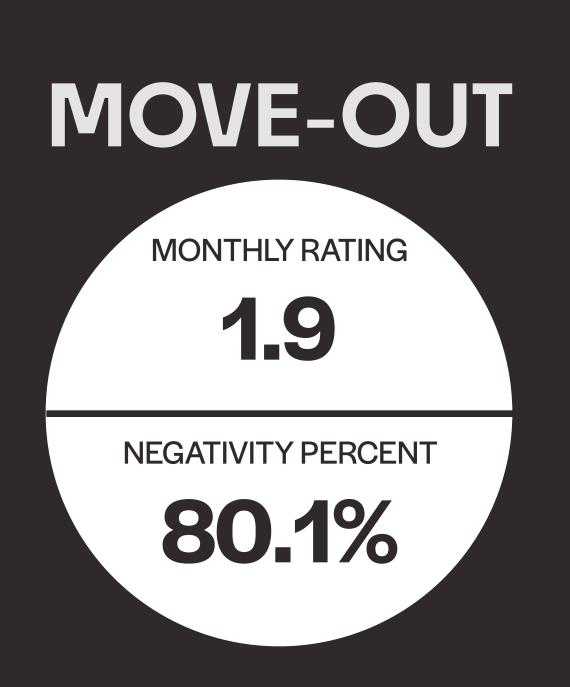
+83.2% above the industry benchmark

AESTHETICS

CLEANLINESS

RENT





#### **NEIGHBORHOOD**

Mentioned in 4.1% of positive reviews

AMENITIES

Mentioned in 20.3% of positive reviews +52.3% above the industry benchmark

Mentioned in 20.8% LOCATION of positive reviews +47.3% above the industry benchmark

COMMUNITY

Mentioned in 11.2% of positive reviews +43.6% above the industry benchmark

